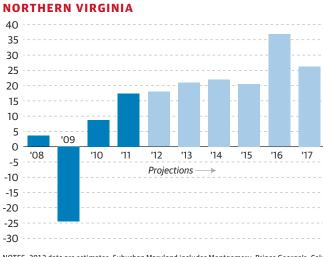
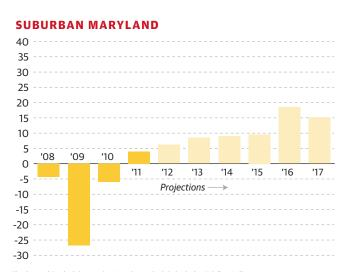
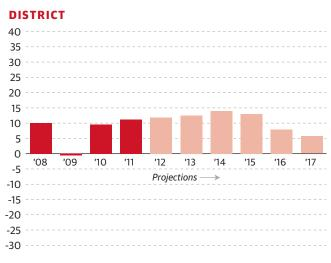
## **Falling behind**

Suburban Maryland saw more job losses during the recession than D.C. or Northern Virginia did, and has added much fewer jobs in the recovery. These trends are forecasted to continue.

Job change per year In thousands







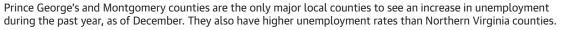
9.8

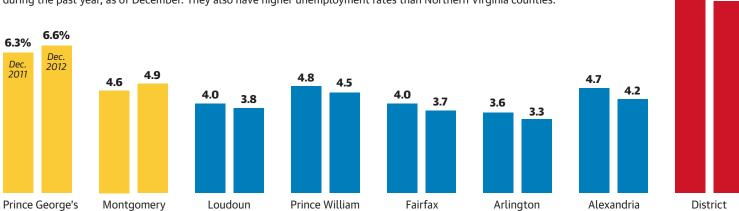
8.6

NOTES: 2012 data are estimates. Suburban Maryland includes Montgomery, Prince George's, Calvert, Charles and Frederick counties. Northern Virginia includes Fairfax, Arlington, Loudoun, Prince William, Stafford, Fauquier, Clarke, Spotsylvania and Warren counties, Fairfax City, Alexandria, Falls Church, Manassas and Manassas Park.

SOURCES: Center for Regional Analysis, U.S. Bureau of Labor Statistics and IHS Global Insight.



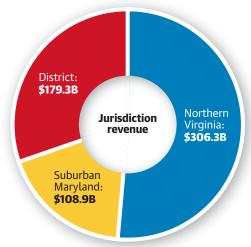




SOURCE: Bureau of Labor Statistics

## **Less business activity**

When you look at revenue for the 100 largest publicly traded and private companies based in the Washington area, just 18 percent of it comes from suburban Maryland companies.



SOURCE: WBJ 2013 Book of Lists